# WU 3400

Wine Cabinets

# LIEBHERR

# **Refrigeration and Freezing**







### home.liebherr.com

	WU 3400
Energy consumption (kWh/y)	170
Sound rating dB(A)	34
Total capacity cu.ft. (l)	3.3 (94)
Max. No. of Bourdeaux bottles (0.75l)	34
Number of shelves	5
Shelves on telescopic rails	3
Self material	Beech wood
Presentation shelf	No
Electronic control	Touch electronic
Temperature range °F (°C)	41 to 68°F (5 to 20°C)
Temperature zones	2
Temperature alarm	Yes
Interior light	LED interior lighting
Door alarm	Acoustic
Safety thermostat	Yes
Activated charcoal filter	Yes
Door type	Glass door with stainless steel frame
Door hinges	Right, reversible
SoftSystem	No
Door lock	Yes
Product dimensions	
in inch (H/W/D)	32 1/4 / 23 9/16 / 22 3/4
in cm (H/W/D)	81.8 / 59.7 / 57.7
Cut out dimensions	
in inch (H/W/D)	32 5/16 - 34 5/16 / 23 5/8 / 22 7/8
in cm (H/W/D)	82-87 / 60 /58
Net weight lbs. (kg)	108 (49)
Voltage V / Hz	115/60



Accessories	
FreshAir charcoal filter	7434557
SBS kit	9902272
Overlay kit	9590131

### **Features**



LED lighting is energy efficient, long-lasting, and maintenance-free.



Wine storage cabinets provide similar conditions to wine cellars. A constant temperature prevails throughout the interior in these appliances. It can be set to between 41° to 68° F (5° to 20°C) as required. Wine storage cabinets are ideal for the long-term storage and maturing of wines.



Telescopic rails a self-closing system for drawers and shelves, ensures easy and convenient handling.

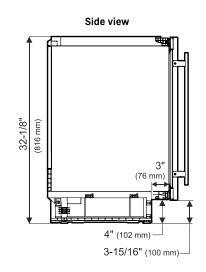


ADA compliant, designed to fit under counter heights between 32"and 34".

<sup>\*\*</sup> Noise output - according to EN 60704-3

# **Diagrams**

## **Appliance and Cabinet Dimensions**



23 - 5/8" (600 mm) min. 24" (610 mm) max. Lim (610 mm) max. Counter depth dimension without cabinet door 22 - 3/4" (578 mm)

The power cord exits the rear of the appliance at this location.

Height when adjustable feet have been screwed in as far as they will go

Delivery status = feet approx. 1/8" unscrewed.

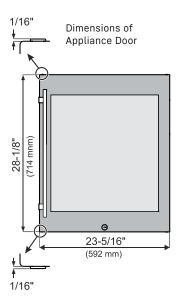
Maximum height adjustment = 2" (51 mm) to allow for a 6" (153 mm) toe kick.

Free length of the power cord = 78 - 3/4 inch (2000 mm)

### **IMPORTANT**

The electrical outlet must not be situated behind the appliance and must be easily accessible.

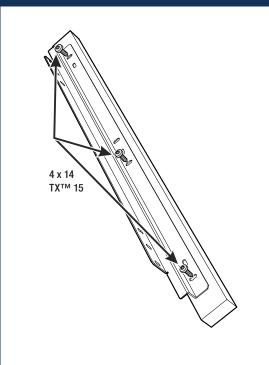
# Top view 23-1/2" (597 mm) 3-7/8" 98 mm (wu 0711) "8/2 - 44 Maximum door opening angle



### **IMPORTANT**

The floor on which the appliance stands must be horizontal and level. The kitchen units must be aligned horizontally and vertically.

# Mounting the panel onto the angle bracket



Mount the panel onto the angle bracket using three 4 x 14 screws.

# **Appliance Venting**

The appliance ventilation is in the toe kick. To adjust your wine unit to the counter height, an adjustable toe kick is included.

Height can be adjusted from 4 to 6 ½".

