
LFT30W1HC

Laboratory Freezer with Top Mount Compressor






Maximum temperature stability

The dynamic cooling system with double ventilation ensures maximum temperature stability in the interior. Very short defrost cycles allow the interior temperature to be kept almost constant during the defrost phases. All the laboratory appliances are designed for temperature stability and consistency according to EN 60068-3



Integrated electronics

The intuitive controller with integrated real-time clock allows the temperature to be set to 1/10°C accuracy. The keypad is resistant to dirt and easy to clean - to meet the most stringent hygiene requirements of the laboratory.



Accurate 1-point calibration

The laboratory appliances with electronic controls have a 1-point calibration function for extremely accurate temperature control. This allos compensations between the set temperature and the actual interior temperature. The correction value can be adjusted in increments of 0.1 K.



External temperature and alarm documentation

The laboratory appliances are equipped with an RS 485 serial interface - which means that up to 20 appliances can be connected via the SmartCoolingHub to a network and with an external documentation and alarm system. The appliances also have a volt-free contact to relay alarms to an external remote warning system.



LFT30W1HC

Mediline

High Performance Freezer







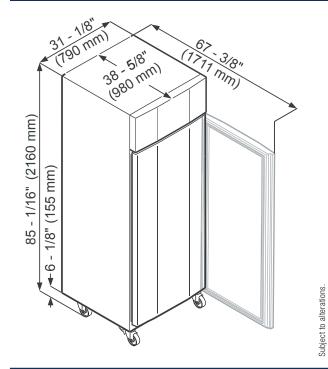


home.liebherr.com

	LFT30W1HC
Total gross/net capacity l (cu.ft.)	856/831 (30.2/29.3)
Exterior dimensions in mm (w/d/h) in inches (w/d/h)	790/980/2160 31 1/8"/38 5/8"/85 1/16"
Interior dimensions in mm (w/d/h) in inches (w/d/h)	623/805/1500 24 9/16"/31 3/4"/59 1/16"
Energy Consumption (kWh/day) *	5.61
EnergyStar rated	Yes
Ambient temperature in °C (°F)	16°C to 43°C (61°F to 109°F)
Refrigerant	R290
Sound rating**	66 dB(A)
Connection rating	10.0 A
Frequency/voltage	60 Hz/115V~
Cooling system/Defrost	Forced-air/automatic
Temperature range in °C (°F)	-10°C to -26°C (14°F to -15°F)
External cabinet finish	Steel/white
Door/lid material	Steel
Internal liner material	Stainless steel
Type of control	Electronic control
Temperature display	External digital
Alarm	Visual, audible
Alarm forwarding	Yes
Interior Light	LED Ceiling Light
Adjustable shelves	4
Shelf material	Clear-coated wire shelves
Shelf load weight in kg (lbs)	60 (132.3)
Usable Shelf Area in mm (inches)	623/789 (24 9/16"/31 1/8")
Casters	Casters with brake at the from fixed casters at the rear
Handle	Full-length integrated handle
Lock	Recessed
Self-closing door	Yes
Door Hinges	Right, reversible on site
Insulation in mm (inches)	83 - 60 (3 5/16" - 2 3/8")
Gross/net weight in Kg (lbs)	183/154 (403.4/339.5)



Unit Dimensions



Accessories	
Shelf, plastic-coated	7113327
U-shaped tray slide, right	9001761
U-shaped tray slide, left	9001757
Foot pedal opener	9590639
Side-by-Side kit	9901947



^{**} Noise level – sound power re 1pW – according to IEC 60704-2-14.

